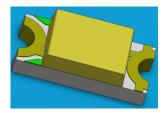
# EVERLICHT

# DATASHEET

# 1206 Package Phototransistor PT15-21C/TR8



#### Features

- Fast response time
- High photo sensitivity
- Small junction capacitance
- Pb free
- The product itself will remain within RoHS compliant version.
- Compliance with EU REACH
- Compliance Halogen Free.(Br<900 ppm,Cl<900 ppm,Br+Cl<1500 ppm)

#### **Descriptions**

 PT15-21C/TR8 is a phototransistor in miniature SMD package which is molded in a water clear with flat top view lens. The device is Spectrally matched to visible and infrared emitting diode.

#### Applications

- Miniature switch
- Counters and sorter
- Position sensor

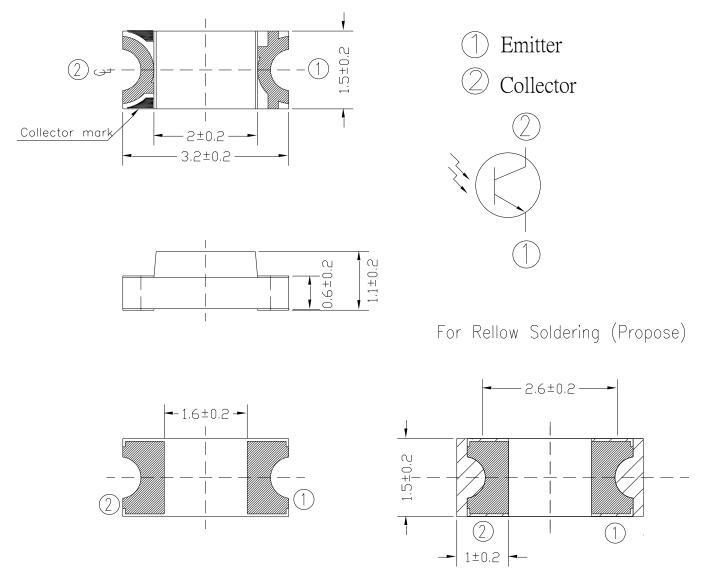
1

Infrared applied system

#### **Device Selection Guide**

Part Category	Chip Material	Lens Color
PT	Silicon	Water clear

#### **Package Dimensions**



#### Notes: 1.All dimensions are in millimeters

- 2.Tolerances unless dimensions ±0.1mm
- 3.Suggested pad dimension is just for reference only

Please modify the pad dimension based on individual need

Absolute Maximum Rating				
Parameter	Symbol	Rating	Units	
Collector-Emitter Voltage	V <sub>CEO</sub>	30	V	
Emitter-Collector-Voltage	$V_{ECO}$	5	V	
Collector Current	Ι <sub>C</sub>	20	mA	
Operating Temperature	T <sub>opr</sub>	-40 ~ +85	°C	
Storage Temperature	T <sub>stg</sub>	-40 ~ +85	°C	
Soldering Temperature *1	T <sub>sol</sub>	260	°C	
Power Dissipation at(or below) 25℃ Free Air Temperature	P <sub>d</sub>	75	mW	

Absolute Maximum Ratings (Ta- $25^{\circ}$ )

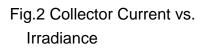
**Notes:** \*1:Soldering time  $\leq$  5 seconds.

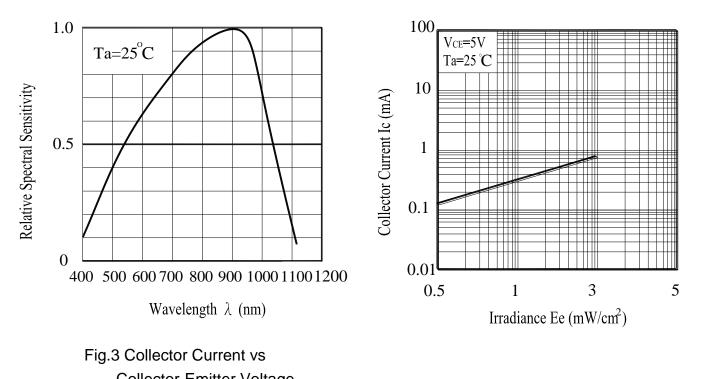
# Electro-Optical Characteristics (Ta=25°C)

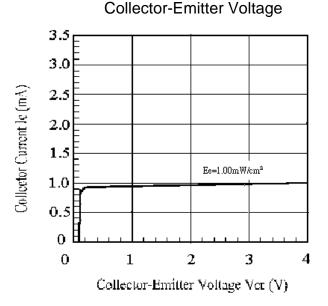
Parameter	Symbol	Condition	Min.	Тур.	Max.	Unit
Rang Of Spectral Bandwidth	$\lambda_{0.5}$		530		1030	nm
Wavelength Of Peak Sensitivity	$\lambda_{P}$			940		nm
Collector-Emitter Breakdown Voltage	BV <sub>CEO</sub>	I <sub>C</sub> =100μA Ee=0mW/cm <sup>2</sup>	30			V
Emitter-Collector Breakdown Voltage	BV <sub>ECO</sub>	I <sub>E</sub> =100μA Ee=0mW/cm <sup>2</sup>	5			V
Collector-Emitter Saturation Voltage	V <sub>CE (sat)</sub>	I <sub>C</sub> =2mA Ee=1mW/cm <sup>2</sup>			0.4	V
Collector Dark Current	I <sub>CEO</sub>	V <sub>CE</sub> =20V Ee=0mW/cm <sup>2</sup>			100	nA
On State Collector Current	I <sub>C(ON)</sub>	V <sub>CE</sub> =5V Ee=1mW/cm <sup>2</sup>	0.1	0.3		mA

#### **Typical Electro-Optical Characteristics Curves**

Fig.1 Spectral Sensitivity







Copyright © 2016, Everlight All Rights Reserved. Release Date : 2016/5/4. Issue No: DPT-0000294. Rev:5

#### **Recautions For Use**

1. Over-current-proof

Customer must apply resistors for protection, otherwise slight voltage shift will cause big current change (Burn out will happen).

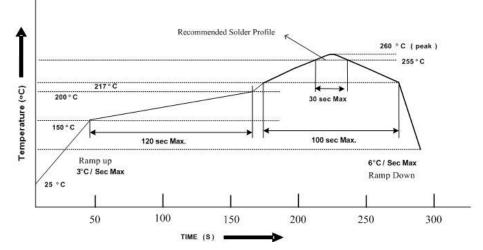
- 2. Storage
  - 2.1 Do not open moisture proof bag before the products are ready to use.

2.2 Before opening the package, the Phototransistor should be kept at  $10^{\circ}C \sim 30^{\circ}C$  and 90%RH or less.

- 2.3 The Phototransistor suggested be used within one year.
- 2.4 After opening the package, the devices must be stored at 10°C~30°C and ≤ 60%RH, and used within 168 hours (floor life). If unused Phototransistor remain, it should be stored in moisture proof packages.
- 2.5 If the moisture absorbent material (desiccant material) has faded or unopened bag has exceeded the shelf life or devices (out of bag) have exceeded the floor life, baking treatment is required.
- 2.6 If baking is required, refer to IPC/JEDEC J-STD-033 for bake procedure or recommend the following conditions:

96 hours at 60°C ± 5°C and < 5 % RH (reeled/tubed/loose units)

- 3. Soldering Condition
  - 3.1 Pb-free solder temperature profile



3.2 Reflow soldering should not be done more than two times.

3.3 When soldering, do not put stress on the Phototransistor during heating.

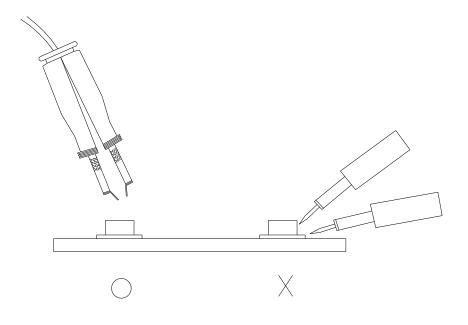
# EVERLIGHT

3.4 After soldering, do not warp the circuit board.4.Soldering Iron

Each terminal is to go to the tip of soldering iron temperature less than  $350^{\circ}$  for 3 seconds within once in less than the soldering iron capacity 25W. Leave two seconds and more intervals, and do soldering of each terminal. Be careful because the damage of the product is often started at the time of the hand solder.

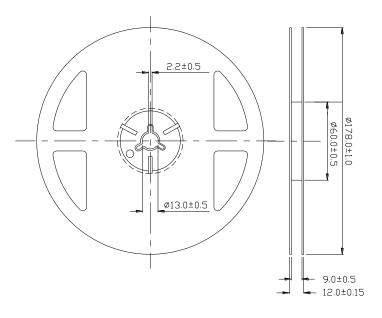
5.Repairing

Repair should not be done after the Phototransistor have been soldered. When repairing is unavoidable, a double-head soldering iron should be used (as below figure). It should be confirmed beforehand whether the characteristics of the Phototransistor will or will not be damaged by repairing.



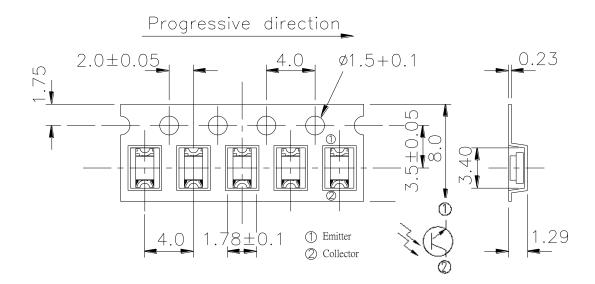


## **Package Dimensions**




Note: The tolerances unless mentioned are  $\pm 0.1$ , unit=mm.

## Carrier Taping Dimensions: Loaded Quantity 2000PCS/Reel



Note: The tolerances unless mentioned is  $\pm 0.1$  mm, Unit = mm

## Label Form Specification



CPN: Customer's Production Number P/N : Production Number LOT No: Lot Number QTY: Packing Quantity HUE: Peak Wavelength CAT: Ranks REF: Reference MSL-X: MSL Level Made In: Manufacture place

# Notes

- 1. Above specification may be changed without notice. EVERLIGHT will reserve authority on material change for above specification.
- 2. The graphs shown in this datasheet are representing typical data only and do not show guaranteed values.
- 3. When using this product, please observe the absolute maximum ratings and the instructions for use outlined in these specification sheets. EVERLIGHT assumes no responsibility for any damage resulting from use of the product which does not comply with the absolute maximum ratings and the instructions included in these specification sheets.
- 4. These specification sheets include materials protected under copyright of EVERLIGHT. Reproduction in any form is prohibited without the specific consent of EVERLIGHT.
- 5. This product is not intended to be used for military, aircraft, automotive, medical, life sustaining or life saving applications or any other application which can result in human injury or death. Please contact authorized Everlight sales agent for special application request.

**EVERLIGHT ELECTRONICS CO., LTD.** Office: No. 6-8, Zhonghua Rd., Shulin Dist.,

New Taipei City 23860, Taiwan

Tel: 886-2-2685-6688 Fax: 886-2685-2699 , 6897

http://www.everlight.com