

## Features

- High Power and Current Handing Capability
- Epoxy Meets UL 94 V-0 Flammability Rating
- Moisture Sensitivity Level 1
- Halogen Free Available Upon Request By Adding Suffix "-HF"
- Lead Free Finish/RoHS Compliant ("P" Suffix Designates RoHS Compliant. See Ordering Information)

### **Maximum Ratings**

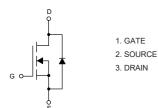
- Operating Junction Temperature Range : -55°C to +150°C
- Storage Temperature Range: -55°C to +150°C
- Thermal Resistance: 100°C/W Junction to Ambient<sup>(Note1)</sup>

Parameter	Symbol	Rating	Unit
Drain-Source Voltage	V <sub>DS</sub>	20	V
Gate-Source Volltage	V <sub>GS</sub>	±10	V
Continuous Drain Current	I <sub>D</sub>	6	Α
Pulsed Drain Current <sup>(Note2)</sup>	I <sub>DM</sub>	30	Α
Total Power Dissipation	P <sub>D</sub>	1.25	W

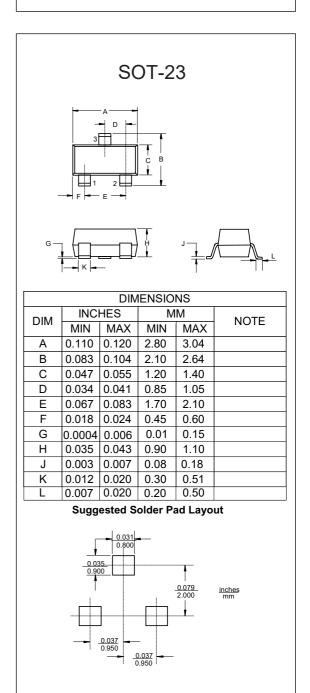
Note 1. Surface Mounted on FR4 Board , t  $\leqslant$  10s.

2. Repetitive Rating: Pulse Width Limited by Max. Junction Temperature.

# **Internal Structure**



# N-CHANNEL MOSFET





### Electrical Characteristics @ 25°C (Unless Otherwise Specified)

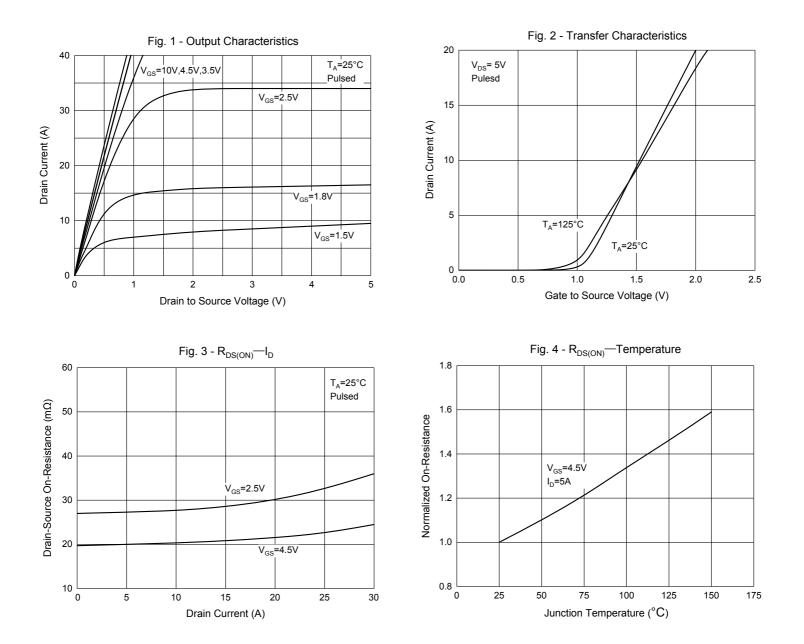
Parameter	Symbol	Test Conditions	Min	Тур	Мах	Unit
Static Characteristics	I			1	1	1
Drain-Source Breakdown Voltage	V <sub>(BR)DSS</sub>	V <sub>GS</sub> =0V, I <sub>D</sub> =250µA	20	22		V
Gate-Source Leakage Current	I <sub>GSS</sub>	V <sub>DS</sub> =0V, V <sub>GS</sub> =±10V			±100	nA
Zero Gate Voltage Drain Current	I <sub>DSS</sub>	V <sub>DS</sub> =20V, V <sub>GS</sub> =0V			1	μA
Gate-Threshold Voltage <sup>(Note 3)</sup>	V <sub>GS(th)</sub>	V <sub>DS</sub> =V <sub>GS</sub> , I <sub>D</sub> =250µA	0.5	0.7	1.0	V
Drain-Source On-Resistance <sup>(Note 3)</sup>	R <sub>DS(on)</sub>	V <sub>GS</sub> =4.5V, I <sub>D</sub> =5A		20	28	- mΩ
	20(01)	V <sub>GS</sub> =2.5V, I <sub>D</sub> =4A		27	35	
Forward Transconductance <sup>(Note 3)</sup>	<b>g</b> fs	V <sub>DS</sub> =5V, I <sub>D</sub> =6A		25		S
Dynamic Characteristics <sup>(Note 4)</sup>	)			1		1
Input Capacitance	C <sub>iss</sub>			515		pF
Output Capacitance	C <sub>oss</sub>	V <sub>DS</sub> =10V,V <sub>GS</sub> =0V,f=1MHz		90		
Reverse Transfer Capacitance	C <sub>rss</sub>			72		
Switching Characteristics <sup>(Note</sup>	4)					
Total Gate Charge	Qg			12		
Gate-Source Charge	Q <sub>gs</sub>	V <sub>DS</sub> =10V,V <sub>GS</sub> =10V,I <sub>D</sub> =6A		1		nC
Gate-Drain Charge	Q <sub>gd</sub>			2		
Turn-On Delay Time	t <sub>d(on)</sub>			3		
Turn-On Rise Time	t <sub>r</sub>	V <sub>GS</sub> =10V,V <sub>DD</sub> =10V,R <sub>L</sub> =1.7Ω,		7.5		ns
Turn-Off Delay Time	t <sub>d(off)</sub>	R <sub>GEN</sub> =3Ω		20		
Turn-Off Fall Time	t <sub>f</sub>			6		
Drain-Source Diode Characte	ristics					
Diode Forward Voltage <sup>(Note 3)</sup>	V <sub>SD</sub>	V <sub>GS</sub> =0V, I <sub>S</sub> =1A			1.2	V
Diode Forward Current <sup>(Note 2)</sup>	I <sub>S</sub>				6	A

Note: 3. Pulse Test : Pulse Width  ${\leqslant}300\mu s,$  Duty Cycle  ${\leqslant}2\%.$ 

4. Guaranteed by Design, Not Subject to Producting.



# **Curve Characteristics**





Device	Packing
Part Number-TP	Tape&Reel: 3Kpcs/Reel

Note : Adding "-HF" Suffix for Halogen Free, eg. Part Number-TP-HF

#### \*\*\*IMPORTANT NOTICE\*\*\*

*Micro Commercial Components Corp.* reserves the right to make changes without further notice to any product herein to make corrections, modifications, enhancements, improvements, or other changes. *Micro Commercial Components Corp*. does not assume any liability arising out of the application or use of any product described herein; neither does it convey any license under its patent rights, nor the rights of others. The user of products in such applications shall assume all risks of such use and will agree to hold *Micro Commercial Components Corp*. and all the companies whose products are represented on our website, harmless against all damages.

#### \*\*\*LIFE SUPPORT\*\*\*

MCC's products are not authorized for use as critical components in life support devices or systems without the express written approval of Micro Commercial Components Corporation.

#### \*\*\*CUSTOMER AWARENESS\*\*\*

Counterfeiting of semiconductor parts is a growing problem in the industry. Micro Commercial Components (MCC) is taking strong measures to protect ourselves and our customers from the proliferation of counterfeit parts. MCC strongly encourages customers to purchase MCC parts either directly from MCC or from Authorized MCC Distributors who are listed by country on our web page cited below. Products customers buy either from MCC directly or from Authorized MCC Distributors are genuine parts, have full traceability, meet MCC's quality standards for handling and storage. **MCC will not provide any warranty coverage or other assistance for parts bought from Unauthorized Sources**. MCC is committed to combat this global problem and encourage our customers to do their part in stopping this practice by buying direct or from authorized distributors.