

S1A - S1M

Features

- Low profile package.
- Glass passivated junction.



General Purpose Rectifiers

Absolute Maximum Ratings* T_A = 25°C unless otherwise noted

Symbol	Parameter	Value					Units		
		1A	1B	1D	1G	1J	1K	1M	
V_{RRM}	Maximum Repetitive Reverse Voltage	50	100	200	400	600	800	1000	V
I _{F(AV)}	Average Rectified Forward Current, @ T _A = 100°C	1.0			Α				
I _{FSM}	Non-repetitive Peak Forward Surge Current 8.3 ms Single Half-Sine-Wave		40					Α	
T _{stg}	Storage Temperature Range		-55 to +150						°C
T _J	Operating Junction Temperature		-55 to +150						°C

^{*}These ratings are limiting values above which the serviceability of any semiconductor device may be impaired.

Thermal Characteristics

Symbol	Parameter	Value	Units
P_{D}	Power Dissipation	1.4	W
$R_{\theta JA}$	Thermal Resistance, Junction to Ambient*	85	°C/W

^{*}Device mounted on FR-4 PCB 0.013 mm.

Electrical Characteristics T_A = 25°C unless otherwise noted

Symbol	Parameter		Device						
		1A	1B	1D	1G	1J	1K	1M	
V _F	Forward Voltage @ 1.0 A				1.1				V
t _{rr}	Reverse Recovery Time $I_F = 0.5 \text{ A}, I_R = 1.0 \text{ A}, I_{rr} = 0.25 \text{ A}$		1.8						μs
I _R	Reverse Current @ rated V_R $T_A = 25^{\circ}C$ $T_A = 125^{\circ}C$				1.0 50				μA μA
Ст	Total Capacitance V _R = 4.0 V, f = 1.0 MHz				12				pF

General Purpose Rectifiers

(continued)

Typical Characteristics

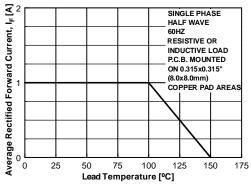
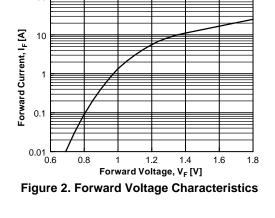


Figure 1. Forward Current Derating Curve



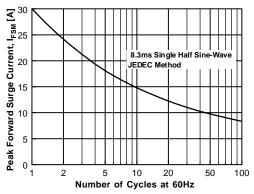


Figure 3. Non-Repetitive Surge Current

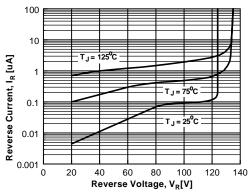


Figure 4. Reverse Current vs Reverse Voltage

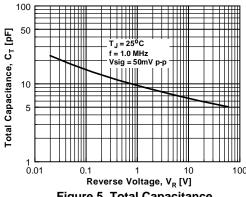


Figure 5. Total Capacitance

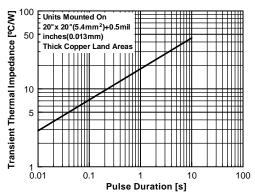


Figure 6. Thermal Impedance Characteristics

TRADEMARKS

The following are registered and unregistered trademarks Fairchild Semiconductor owns or is authorized to use and is not intended to be an exhaustive list of all such trademarks.

SILENT SWITCHER® ACEx™ FACT Quiet Series™ OCX^{TM} UniFET™ $\mathsf{UltraFET}^{\circledR}$ ActiveArray™ GlobalOptoisolator™ $OCXPro^{TM}$ SMART START™ OPTOLOGIC[®] GTO™ SPM™ VCX™ Bottomless™ Build it Now™ HiSeC™ OPTOPLANAR™ Stealth™ Wire™ CoolFET™ I²C™ $\mathsf{PACMAN^{TM}}$ SuperFET™ SuperSOT™-3 i-Lo™ POP™ CROSSVOLT™ DOME™ $ImpliedDisconnect^{\mathsf{TM}}$ Power247™ SuperSOT™-6 EcoSPARK™ IntelliMAX™ PowerEdge™ SuperSOT™-8 E²CMOS™ ISOPLANAR™ PowerSaver™ SyncFET™ EnSigna™ LittleFET™ PowerTrench[®] ТСМ™ $\mathsf{MICROCOUPLER}^{\mathsf{TM}}$ QFET® FACT™ TinyBoost™ $\mathsf{FAST}^{\mathbb{R}}$ QS™ TinyBuck™ MicroFET™ . TinyPWM™ FASTr™ MicroPak™ QT Optoelectronics™ FPS™ MICROWIRE™ Quiet Series™ TinyPower™ $\mathsf{TinyLogic}^{\mathbb{R}}$ $RapidConfigure^{\intercal_{M}}$ FRFET™ MSX^{TM} MSXPro™ RapidConnect™ TINYOPTO™ μSerDes™ TruTranslation™ Across the board. Around the world.™ The Power Franchise® UHC™ ScalarPump™

DISCLAIMER

Programmable Active Droop™

FAIRCHILD SEMICONDUCTOR RESERVES THE RIGHT TO MAKE CHANGES WITHOUT FURTHER NOTICE TO ANY PRODUCTS HEREIN TO IMPROVE RELIABILITY, FUNCTION, OR DESIGN. FAIRCHILD DOES NOT ASSUME ANY LIABILITY ARISING OUT OF THE APPLICATION OR USE OF ANY PRODUCT OR CIRCUIT DESCRIBED HEREIN; NEITHER DOES IT CONVEY ANY LICENSE UNDER ITS PATENT RIGHTS, NOR THE RIGHTS OF OTHERS. THESE SPECIFICATIONS DO NOT EXPAND THE TERMS OF FAIRCHILD'S WORLDWIDE TERMS AND CONDITIONS, SPECIFICALLY THE WARRANTY THEREIN, WHICH COVERS THESE PRODUCTS.

LIFE SUPPORT POLICY

FAIRCHILD'S PRODUCTS ARE NOT AUTHORIZED FOR USE AS CRITICAL COMPONENTS IN LIFE SUPPORT DEVICES OR SYSTEMS WITHOUT THE EXPRESS WRITTEN APPROVAL OF FAIRCHILD SEMICONDUCTOR CORPORATION.

As used herein:

1. Life support devices or systems are devices or systems which, (a) are intended for surgical implant into the body, or (b) support or sustain life, or (c) whose failure to perform when properly used in accordance with instructions for use provided in the labeling, can be reasonably expected to result in significant injury to the user.

2. A critical component is any component of a life support device or system whose failure to perform can be reasonably expected to cause the failure of the life support device or system, or to affect its safety or effectiveness.

PRODUCT STATUS DEFINITIONS

Definition of Terms

Datasheet Identification	Product Status	Definition
Advance Information	Formative or In Design	This datasheet contains the design specifications for product development. Specifications may change in any manner without notice.
Preliminary	First Production	This datasheet contains preliminary data, and supplementary data will be published at a later date. Fairchild Semiconductor reserves the right to make changes at any time without notice to improve design.
No Identification Needed	Full Production	This datasheet contains final specifications. Fairchild Semiconductor reserves the right to make changes at any time without notice to improve design.
Obsolete	Not In Production	This datasheet contains specifications on a product that has been discontinued by Fairchild semiconductor. The datasheet is printed for reference information only.