

Inductors for decoupling circuits **Multilayer ferrite** MLZ series (for automotive)











MLZ2012 type













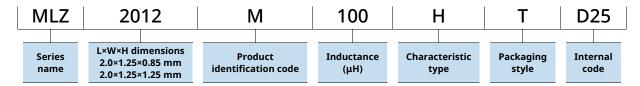
FEATURES

- The MLZ series include inductors for decoupling circuits that have top-class DC superimposition characteristics and low DC
- They are compatible with wide frequency band noise, from low to high frequency.
- OH type products have a rated current that is equivalent to that of wound coils.
- OW type products are the new standard type products that have both large current and low resistance.
- OL type products have a resistance up to 60% lower than W type products.
- Operating temperature range: -55 to +125°C

APPLICATION

PoC, V2X, in-Vehicle Network, Safety, Comfort, xEV, Powertrain, Motorcycle

PART NUMBER CONSTRUCTION




CHARACTERISTICS SPECIFICATION TABLE

Туре	L		Thickness	L measuring co	onditions	DC resistance	Rated current	Reference value	Part No.
			T	Frequency	Current		(Isat) *1	(Itemp) *2	
	(μH)	Tolerance	(mm)	(MHz)	(mA)	(Ω)±30%	(mA)max.	(mA)typ.	
	1.0	±20%	1.25	2	0.1	0.10	700	800	MLZ2012M1R0HTD25
	1.5	±20%	1.25	2	0.1	0.14	550	700	MLZ2012M1R5HTD25
Ultra-large current	2.2	±20%	1.25	2	0.1	0.16	400	600	MLZ2012M2R2HTD25
	3.3	±20%	1.25	2	0.1	0.20	350	500	MLZ2012M3R3HTD25
	4.7	±20%	1.25	2	0.1	0.34	300	400	MLZ2012M4R7HTD25
	6.8	±20%	1.25	2	0.1	0.40	220	350	MLZ2012M6R8HTD25
	10	±20%	1.25	2	0.1	0.68	200	300	MLZ2012M100HTD25
High frequency	0.10	±20%	0.85	25	1.0	0.07	1000	1150	MLZ2012DR10DTD25
	0.22	±20%	0.85	25	1.0	0.13	800	900	MLZ2012DR22DTD25
	0.47	±20%	1.25	25	1.0	0.18	550	700	MLZ2012DR47DTD25

^{*1} Current assumed when inductance ratio has decreased by 50% max..

Measurement item	Product No.	Manufacturer
L	4294A+16034G	Keysight Technologies
DC resistance	Type-755611	Yokogawa

^{*} Equivalent measurement equipment may be used.



^{*2} Current assumed when temperature has risen to 20°C typ. (reference value). Operating temperature environment at this time: 105°C max.



CHARACTERISTICS SPECIFICATION TABLE

Туре	L		Thickness	L measuring c	onditions	DC resistance	Rated current	Reference value	Part No.
			T	Frequency	Current		(Isat) *1	(Itemp) *2	
	(μH)	Tolerance	(mm)	(MHz)	(mA)	(Ω)±30%	(mA)max.	(mA)typ.	
	1.00	±20%	0.85	10	1.0	0.10	280	900	MLZ2012A1R0WTD25
	1.50	±20%	0.85	10	1.0	0.13	250	750	MLZ2012A1R5WTD25
	2.20	±20%	0.85	10	1.0	0.15	210	650	MLZ2012A2R2WTD25
	3.30	±20%	0.85	10	1.0	0.34	200	450	MLZ2012A3R3WTD25
	4.70	±20%	0.85	2	0.1	0.30	180	500	MLZ2012M4R7WTD25
Large	6.80	±20%	1.25	2	0.1	0.40	160	400	MLZ2012M6R8WTD25
current	10.0	±20%	1.25	2	0.1	0.47	150	350	MLZ2012M100WTD25
	15.0	±20%	1.25	2	0.1	0.95	120	250	MLZ2012M150WTD25
	22.0	±20%	1.25	2	0.1	1.25	100	220	MLZ2012P220WTD25
	22.0	±20%	1.25	2	0.1	2.0	60	220	MLZ2012M220WTD25
	33.0	±20%	1.25	2	0.1	2.60	55	190	MLZ2012M330WTD25
	47.0	±20%	1.25	2	0.1	3.70	50	170	MLZ2012M470WTD25
	1.00	±20%	0.85	2	0.1	0.06	220	1150	MLZ2012N1R0LTD25
	1.50	±20%	0.85	2	0.1	0.10	190	900	MLZ2012N1R5LTD25
	2.20	±20%	0.85	2	0.1	0.12	170	800	MLZ2012N2R2LTD25
	3.30	±20%	0.85	2	0.1	0.15	130	750	MLZ2012N3R3LTD25
Low	4.70	±20%	0.85	2	0.1	0.18	130	600	MLZ2012N4R7LTD25
resistance	6.80	±20%	0.85	2	0.1	0.25	110	550	MLZ2012N6R8LTD25
	10.0	±20%	1.25	2	0.1	0.30	110	500	MLZ2012N100LTD25
	15.0	±20%	1.25	2	0.1	0.47	90	350	MLZ2012N150LTD25
	22.0	±20%	1.25	2	0.1	0.67	70	300	MLZ2012N220LTD25
	100.0	±20%	1.25	2	0.1	3.50	30	140	MLZ2012N101LTD25

^{*1} Current assumed when inductance ratio has decreased by 50% max..

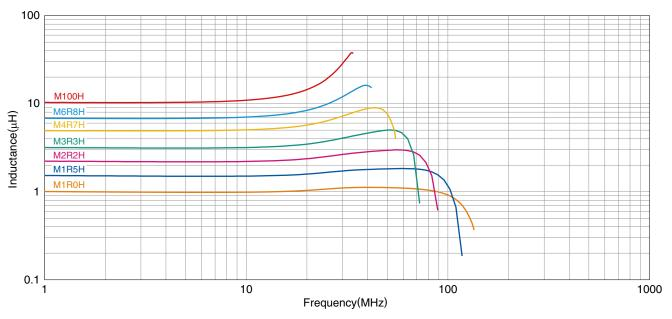
Measurement item	Product No.	Manufacturer
L	4294A+16034G	Keysight Technologies
DC resistance	Type-755611	Yokogawa

^{*} Equivalent measurement equipment may be used.

^{*2} Current assumed when temperature has risen to 20°C typ. (reference value). Operating temperature environment at this time: 105°C max.



L FREQUENCY CHARACTERISTICS H CHARACTERISTIC PRODUCT

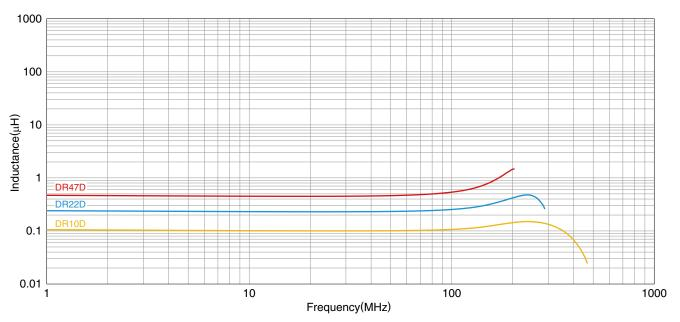


Measurement equipment

Product No.	Manufacturer
4991A+16192A	Kevsight Technologies

^{*} Equivalent measurement equipment may be used.

L FREQUENCY CHARACTERISTICS D CHARACTERISTIC PRODUCT

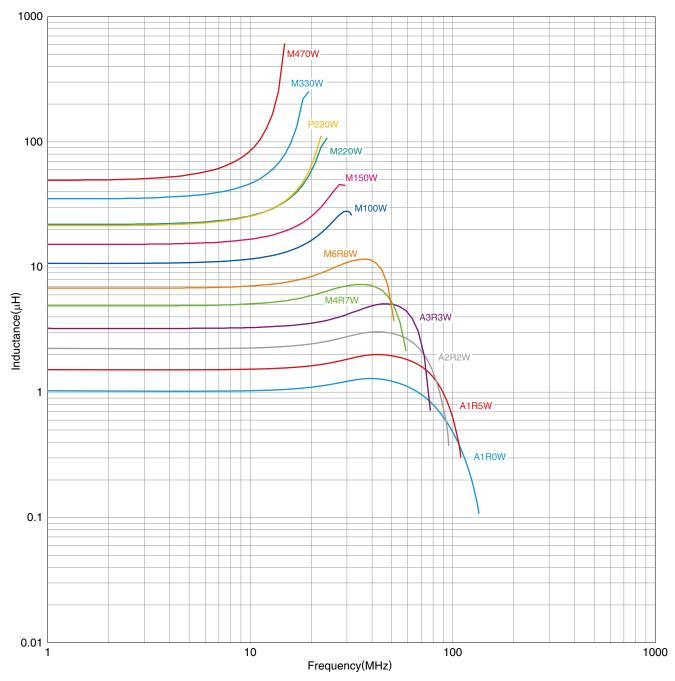


Product No.	Manufacturer
4991A+16192A	Keysight Technologies

^{*} Equivalent measurement equipment may be used.



L FREQUENCY CHARACTERISTICS W CHARACTERISTIC PRODUCT

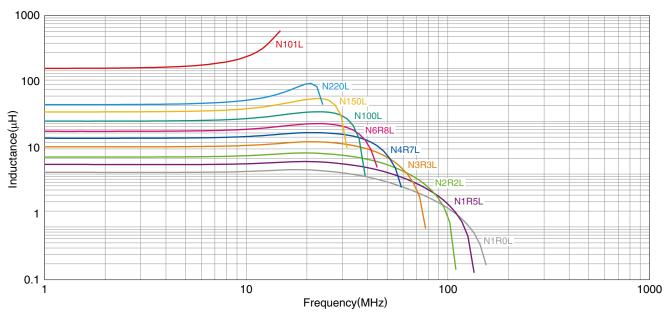


5 1	
Product No.	Manufacturer
4991A+16192A	Keysight Technologies

^{*} Equivalent measurement equipment may be used.



L FREQUENCY CHARACTERISTICS L CHARACTERISTIC PRODUCT

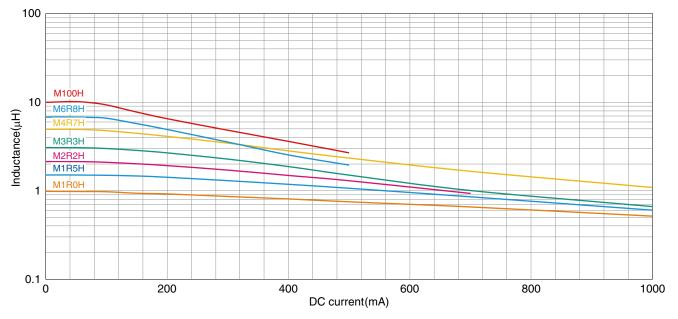


Product No.	Manufacturer
4991A+16192A	Keysight Technologies

^{*} Equivalent measurement equipment may be used.



■INDUCTANCE VS. DC BIAS CHARACTERISTICS H CHARACTERISTIC PRODUCT

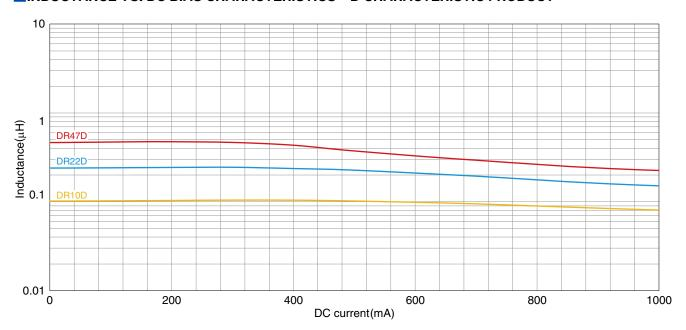


Measurement equipment

Product No.	Manufacturer
4291B+16200A+16192A	Keysight Technologies

^{*} Equivalent measurement equipment may be used.

■INDUCTANCE VS. DC BIAS CHARACTERISTICS D CHARACTERISTIC PRODUCT

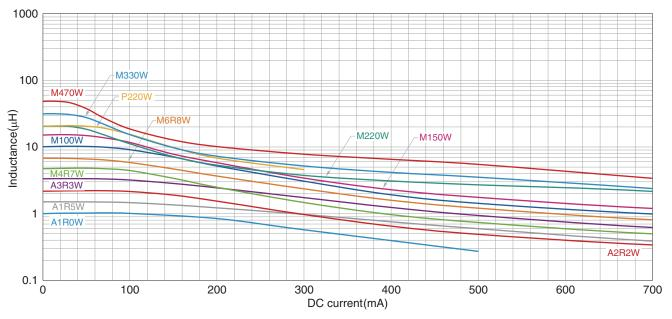


Product No.	Manufacturer
4291B+16200A+16192A	Keysight Technologies

^{*} Equivalent measurement equipment may be used.



■INDUCTANCE VS. DC BIAS CHARACTERISTICS W CHARACTERISTIC PRODUCT

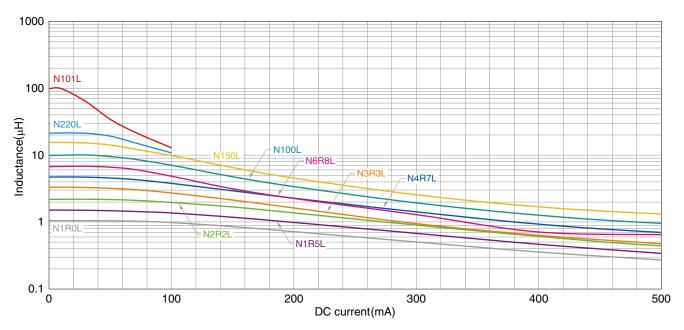


Measurement equipment

Product No.	Manufacturer
4291B+16200A+16192A	Keysight Technologies

^{*} Equivalent measurement equipment may be used.

■INDUCTANCE VS. DC BIAS CHARACTERISTICS L CHARACTERISTIC PRODUCT

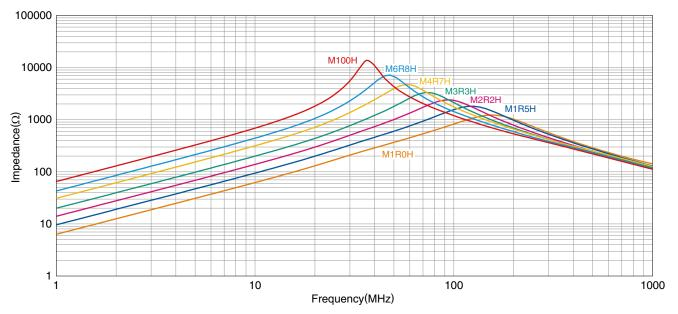


Product No.	Manufacturer
4291B+16200A+16192A	Keysight Technologies

^{*} Equivalent measurement equipment may be used.



■ IMPEDANCE VS. FREQUENCY CHARACTERISTICS H CHARACTERISTIC PRODUCT

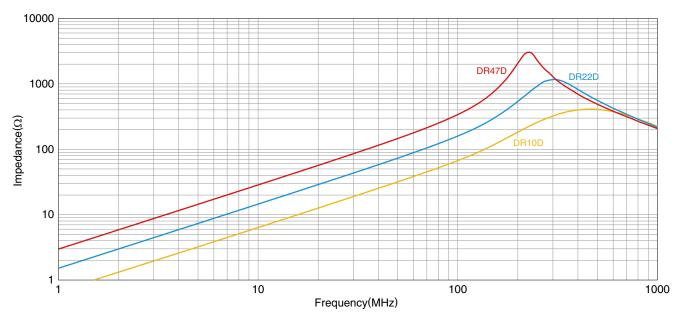


Measurement equipment

Product No.	Manufacturer
4991A+16192A	Keysight Technologies

^{*} Equivalent measurement equipment may be used.

IMPEDANCE VS. FREQUENCY CHARACTERISTICS D CHARACTERISTIC PRODUCT

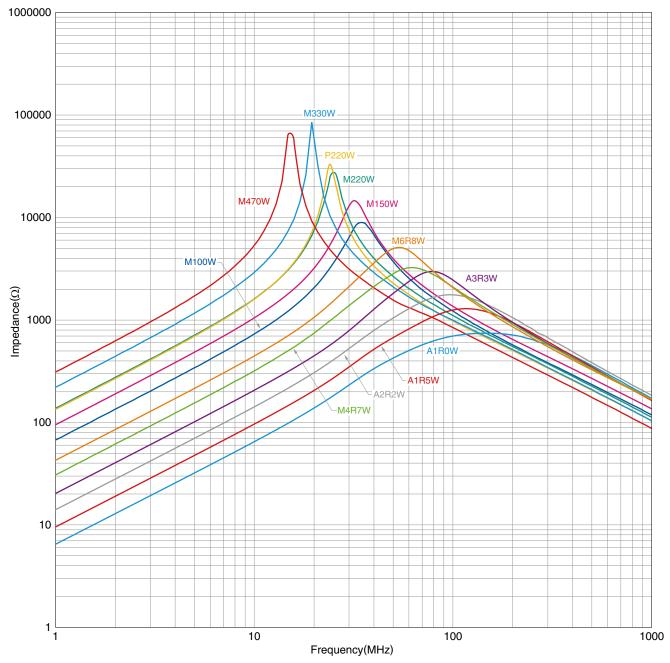


Product No.	Manufacturer
4991A+16192A	Keysight Technologies

^{*} Equivalent measurement equipment may be used.



IMPEDANCE VS. FREQUENCY CHARACTERISTICS W CHARACTERISTIC PRODUCT

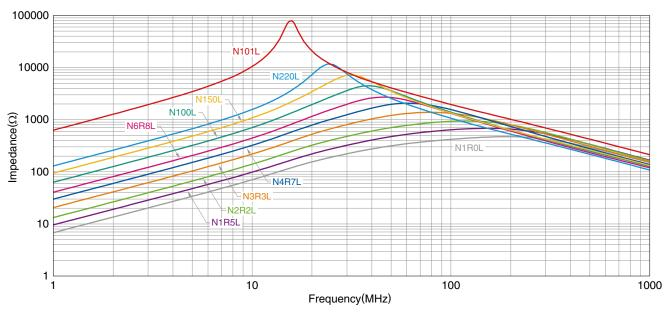


Product No.	Manufacturer
4991A+16192A	Keysight Technologies

^{*} Equivalent measurement equipment may be used.



IMPEDANCE VS. FREQUENCY CHARACTERISTICS L CHARACTERISTIC PRODUCT



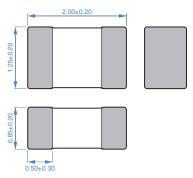
Product No.	Manufacturer
4991A+16192A	Keysight Technologies

^{*} Equivalent measurement equipment may be used.



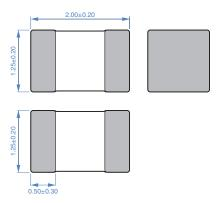
SHAPE & DIMENSIONS

■t=0.85mm



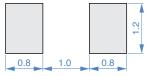
Dimensions in mm

□t=1.25mm



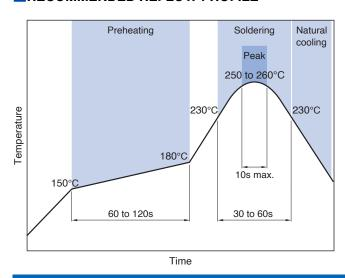
Dimensions in mm

RECOMMENDED LAND PATTERN



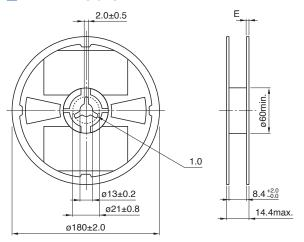
Dimensions in mm

RECOMMENDED REFLOW PROFILE



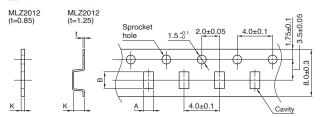
PACKAGING STYLE

REEL DIMENSIONS



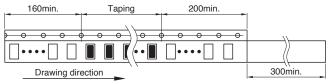
Dimensions in mm

TAPE DIMENSIONS



Dimensions in mm

Туре		Α	В	K
MLZ2012	t=0.85mm	1.5±0.2	2.3±0.2	1.1 max.
IVILZZUTZ	t=1.25mm	1.5±0.2	2.3±0.2	1.5 max.



Dimensions in mm

PACKAGE QUANTITY

Package	t=0.85mm	4000 pcs/reel
quantity	t=1.25mm	2000 pcs/reel

TEMPERATURE RANGE, INDIVIDUAL WEIGHT

Туре	Operating temperature range	Storage temperature range *	Individual weight
t=0.85mm	-55 to +125 °C	-55 to +125 °C	10 mg
t=1.25mm	-55 to +125 °C	-55 to +125 °C	14 mg

^{*} The storage temperature range is for after the assembly.



REMINDERS FOR USING THESE PRODUCTS

Before using these products, be sure to request the delivery specifications.

SAFETY REMINDERS

Please pay sufficient attention to the warnings for safe designing when using this products

REMINDERS

The storage period is within 12 months. Be sure to follow the storage conditions (temperature: 5 to 40°C, humidity: 10 to 75% RH or less). If the storage period elapses, the soldering of the terminal electrodes may deteriorate. Do not use or store in locations where there are conditions such as gas corrosion (salt, acid, alkali, etc.). Soldering corrections after mounting should be within the range of the conditions determined in the specifications. If overheated, a short circuit, performance deterioration, or lifespan shortening may occur. When embedding a printed circuit board where a chip is mounted to a set, be sure that residual stress is not given to the chip due to the overall distortion of the printed circuit board and partial distortion such as at screw tightening portions. Self heating (temperature increase) occurs when the power is turned ON, so the tolerance should be sufficient for the set thermal design. Carefully lay out the coil for the circuit board design of the non-magnetic shield type. A malfunction may occur due to magnetic interference. Use a wrist band to discharge static electricity in your body through the grounding wire. Do not expose the products to magnets or magnetic fields. Do not use for a purpose outside of the contents regulated in the delivery specifications. The products described in this catalog are intended to be installed in automobiles or automotive electronic equipment (AV equipment, telecommunications equipment, home appliances, amusement equipment, computer equipment, personal equipment, office equipment, measurement equipment, industrial robots) and to be used in automobiles (including the case where the said automotive product is mounted in a vehicle) or standard applications applications in accordance with the scope and conditions described in this specification, while the said automotive or general electronic equipment in automotive applications or standard applications as general electronic equipment or valued to be used in the usual operation and usage		
Do not use or store in locations where there are conditions such as gas corrosion (salt, acid, alkali, etc.). Soldering corrections after mounting should be within the range of the conditions determined in the specifications. If overheated, a short circuit, performance deterioration, or lifespan shortening may occur. When embedding a printed circuit board where a chip is mounted to a set, be sure that residual stress is not given to the chip due to the overall distortion of the printed circuit board and partial distortion such as at screw tightening portions. Self heating (temperature increase) occurs when the power is turned ON, so the tolerance should be sufficient for the set thermal design. Carefully lay out the coil for the circuit board design of the non-magnetic shield type. A malfunction may occur due to magnetic interference. Use a wrist band to discharge static electricity in your body through the grounding wire. Do not expose the products to magnets or magnetic fields. Do not use for a purpose outside of the contents regulated in the delivery specifications. The products described in this catalog are intended to be installed in automobiles or automotive electronic equipment (AV equipment, telecommunications equipment, home appliances, amusement equipment, computer equipment, personal equipment, office equipment, measurement equipment, industrial robots) and to be used in automobiles (including the case where the said automotive product is mounted in a vehicle) or standard applications as general electronic equipment in automotive applications in accordance with the scope and conditions described in this specification, while the said automotive or general electronic equipment in automotive or automotive product is intended to be used in the usual operation and usage methods, respectively. Other than automotive or automotive products are not designed or warranted to meet the requirements of the applications in accordance with the scope and conditions described in this specification, while the	<u> </u>	re to follow the storage conditions (temperature: 5 to 40°C, humidity: 10 to 75%
Soldering corrections after mounting should be within the range of the conditions determined in the specifications. If overheated, a short circuit, performance deterioration, or lifespan shortening may occur. When embedding a printed circuit board where a chip is mounted to a set, be sure that residual stress is not given to the chip due to the overall distortion of the printed circuit board and partial distortion such as at screw tightening portions. Self heating (temperature increase) occurs when the power is turned ON, so the tolerance should be sufficient for the set thermal design. Carefully lay out the coil for the circuit board design of the non-magnetic shield type. A malfunction may occur due to magnetic interference. Use a wrist band to discharge static electricity in your body through the grounding wire. Do not expose the products to magnets or magnetic fields. Do not use for a purpose outside of the contents regulated in the delivery specifications. The products described in this catalog are intended to be installed in automobiles or automotive electronic equipment (AV equipment, telecommunications equipment, home appliances, amusement equipment, computer equipment, personal equipment, fifice equipment, measurement equipment, industrial robots) and to be used in automobiles (including the case where the said automotive product is mounted in a vehicle) or standard applications as general electronic equipment in automotive applications or standard applications as general electronic equipment in automotive applications in accordance with the scope and conditions described in this specification, while the said automotive or general electronic equipment including the said product is intended to be used in the usual operation and usage methods, respectively. Other than automotive or automotive products are not designed or warranted to meet the requirements of the applications listed below, whose performance and/or quality requires a more stringent level of safety or reliability, or whose failure,	If the storage period elapses, the soldering of	the terminal electrodes may deteriorate.
If overheated, a short circuit, performance deterioration, or lifespan shortening may occur. When embedding a printed circuit board where a chip is mounted to a set, be sure that residual stress is not given to the chip due to the overall distortion of the printed circuit board and partial distortion such as at screw tightening portions. Self heating (temperature increase) occurs when the power is turned ON, so the tolerance should be sufficient for the set thermal design. Carefully lay out the coil for the circuit board design of the non-magnetic shield type. A malfunction may occur due to magnetic interference. Use a wrist band to discharge static electricity in your body through the grounding wire. Do not expose the products to magnets or magnetic fields. Do not use for a purpose outside of the contents regulated in the delivery specifications. The products described in this catalog are intended to be installed in automobiles or automotive electronic equipment (AV equipment, telecommunications equipment, home appliances, amusement equipment, computer equipment, personal equipment, office equipment, measurement equipment, industrial robots) and to be used in automobiles (including the case where the said automotive product is mounted in a vehicle) or standard applications as general electronic equipment in automotive applications or standard applications as general electronic equipment in automotive applications or standard applications as general electronic equipment in automotive or general electronic equipment in cuding the said product is intended to be used in this specification, while the said automotive or general electronic equipment including the said product is intended to be used in the usual operation and usage methods, respectively. Other than automotive or automotive products are not designed or warranted to meet the requirements of the applications listed below, whose performance and/or quality requires a more stringent level of safety or reliability, or whose failure, malfunction or de	ODo not use or store in locations where there a	e conditions such as gas corrosion (salt, acid, alkali, etc.).
due to the overall distortion of the printed circuit board and partial distortion such as at screw tightening portions. Self heating (temperature increase) occurs when the power is turned ON, so the tolerance should be sufficient for the set thermal design. Carefully lay out the coil for the circuit board design of the non-magnetic shield type. A malfunction may occur due to magnetic interference. Use a wrist band to discharge static electricity in your body through the grounding wire. Do not expose the products to magnets or magnetic fields. Do not use for a purpose outside of the contents regulated in the delivery specifications. The products described in this catalog are intended to be installed in automobiles or automotive electronic equipment (AV equipment, telecommunications equipment, home appliances, amusement equipment, computer equipment, personal equipment, office equipment, measurement equipment, industrial robots) and to be used in automobiles (including the case where the said automotive product is mounted in a vehicle) or standard applications as general electronic equipment in automotive applications or standard applications as general electronic equipment in automotive applications or standard applications as general electronic equipment in automotive or general electronic equipment in said product is intended to be used in this specification, while the said automotive or general electronic equipment including the said product is intended to be used in the usual operation and usage methods, respectively. Other than automotive or automotive products are not designed or warranted to meet the requirements of the applications listed below, whose performance and/or quality requires a more stringent level of safety or reliability, or whose failure, malfunction or defect could cause serious damage to society, person or property. Please understand that we are not responsible for any damage or liability caused by use of the products in any of the application below or for any other use exceeding		· · · · · · · · · · · · · · · · · · ·
thermal design. Carefully lay out the coil for the circuit board design of the non-magnetic shield type. A malfunction may occur due to magnetic interference. Use a wrist band to discharge static electricity in your body through the grounding wire. Do not expose the products to magnets or magnetic fields. Do not use for a purpose outside of the contents regulated in the delivery specifications. The products described in this catalog are intended to be installed in automobiles or automotive electronic equipment (AV equipment, telecommunications equipment, home appliances, amusement equipment, computer equipment, personal equipment, office equipment, measurement equipment, industrial robots) and to be used in automobiles (including the case where the said automotive product is mounted in a vehicle) or standard applications as general electronic equipment in automotive applications or standard applications as general electronic equipment in automotive applications or standard applications as general electronic equipment in automotive applications in accordance with the scope and conditions described in this specification, while the said automotive or general electronic equipment including the said product is intended to be used in the usual operation and usage methods, respectively. Other than automotive or automotive products are not designed or warranted to meet the requirements of the applications listed below, whose performance and/or quality requires a more stringent level of safety or reliability, or whose failure, malfunction or defect could cause serious damage to society, person or property. Please understand that we are not responsible for any damage or liability caused by use of the products in any of the application below or for any other use exceeding the range or conditions set forth in this specification sheet.		
A malfunction may occur due to magnetic interference. Use a wrist band to discharge static electricity in your body through the grounding wire. Do not expose the products to magnets or magnetic fields. Do not use for a purpose outside of the contents regulated in the delivery specifications. The products described in this catalog are intended to be installed in automobiles or automotive electronic equipment (AV equipment, telecommunications equipment, home appliances, amusement equipment, computer equipment, personal equipment, office equipment, measurement equipment, industrial robots) and to be used in automobiles (including the case where the said automotive product is mounted in a vehicle) or standard applications as general electronic equipment in automotive applications or standard applications as general electronic equipment in automotive applications described in this specification, while the said automotive or general electronic equipment including the said product is intended to be used in the usual operation and usage methods, respectively. Other than automotive or automotive products are not designed or warranted to meet the requirements of the applications listed below, whose performance and/or quality requires a more stringent level of safety or reliability, or whose failure, malfunction or defect could cause serious damage to society, person or property. Please understand that we are not responsible for any damage or liability caused by use of the products in any of the application below or for any other use exceeding the range or conditions set forth in this specification sheet.	<u> </u>	en the power is turned ON, so the tolerance should be sufficient for the set
Do not expose the products to magnets or magnetic fields. Do not use for a purpose outside of the contents regulated in the delivery specifications. The products described in this catalog are intended to be installed in automobiles or automotive electronic equipment (AV equipment, telecommunications equipment, home appliances, amusement equipment, computer equipment, personal equipment, office equipment, measurement equipment, industrial robots) and to be used in automobiles (including the case where the said automotive product is mounted in a vehicle) or standard applications as general electronic equipment in automotive applications or standard applications as general electronic equipment in automotive applications in accordance with the scope and conditions described in this specification, while the said automotive or general electronic equipment including the said product is intended to be used in the usual operation and usage methods, respectively. Other than automotive or automotive products are not designed or warranted to meet the requirements of the applications listed below, whose performance and/or quality requires a more stringent level of safety or reliability, or whose failure, malfunction or defect could cause serious damage to society, person or property. Please understand that we are not responsible for any damage or liability caused by use of the products in any of the application below or for any other use exceeding the range or conditions set forth in this specification sheet. If you intend to use the products in the applications listed below or if you have special requirements exceeding the range or	* *	• • • • • • • • • • • • • • • • • • • •
Do not use for a purpose outside of the contents regulated in the delivery specifications. The products described in this catalog are intended to be installed in automobiles or automotive electronic equipment (AV equipment, telecommunications equipment, home appliances, amusement equipment, computer equipment, personal equipment, office equipment, measurement equipment, industrial robots) and to be used in automobiles (including the case where the said automotive product is mounted in a vehicle) or standard applications as general electronic equipment in automotive applications or standard applications as general electronic equipment in automotive applications described in this specification, while the said automotive or general electronic equipment including the said product is intended to be used in the usual operation and usage methods, respectively. Other than automotive or automotive products are not designed or warranted to meet the requirements of the applications listed below, whose performance and/or quality requires a more stringent level of safety or reliability, or whose failure, malfunction or defect could cause serious damage to society, person or property. Please understand that we are not responsible for any damage or liability caused by use of the products in any of the application below or for any other use exceeding the range or conditions set forth in this specification sheet. If you intend to use the products in the applications listed below or if you have special requirements exceeding the range or	Ouse a wrist band to discharge static electricity	in your body through the grounding wire.
The products described in this catalog are intended to be installed in automobiles or automotive electronic equipment (AV equipment, telecommunications equipment, home appliances, amusement equipment, computer equipment, personal equipment, office equipment, measurement equipment, industrial robots) and to be used in automobiles (including the case where the said automotive product is mounted in a vehicle) or standard applications as general electronic equipment in automotive applications or standard applications as general electronic equipment in automotive applications in accordance with the scope and conditions described in this specification, while the said automotive or general electronic equipment including the said product is intended to be used in the usual operation and usage methods, respectively. Other than automotive or automotive products are not designed or warranted to meet the requirements of the applications listed below, whose performance and/or quality requires a more stringent level of safety or reliability, or whose failure, malfunction or defect could cause serious damage to society, person or property. Please understand that we are not responsible for any damage or liability caused by use of the products in any of the application below or for any other use exceeding the range or conditions set forth in this specification sheet. If you intend to use the products in the applications listed below or if you have special requirements exceeding the range or	ODo not expose the products to magnets or magnetic or	gnetic fields.
equipment, telecommunications equipment, home appliances, amusement equipment, computer equipment, personal equipment, office equipment, measurement equipment, industrial robots) and to be used in automobiles (including the case where the said automotive product is mounted in a vehicle) or standard applications as general electronic equipment in automotive applications or standard applications as general electronic equipment in automotive applications in accordance with the scope and conditions described in this specification, while the said automotive or general electronic equipment including the said product is intended to be used in the usual operation and usage methods, respectively. Other than automotive or automotive products are not designed or warranted to meet the requirements of the applications listed below, whose performance and/or quality requires a more stringent level of safety or reliability, or whose failure, malfunction or defect could cause serious damage to society, person or property. Please understand that we are not responsible for any damage or liability caused by use of the products in any of the application below or for any other use exceeding the range or conditions set forth in this specification sheet. If you intend to use the products in the applications listed below or if you have special requirements exceeding the range or	ODo not use for a purpose outside of the conte	nts regulated in the delivery specifications.
	equipment, telecommunications equipment, hequipment, office equipment, measurement exhibited where the said automotive product is mounted automotive applications or standard application the scope and conditions described in this spessaid product is intended to be used in the usual automotive products are not designed or warm performance and/or quality requires a more scause serious damage to society, person or performance and/or that we are not responsible below or for any other use exceeding the rangel for you intend to use the products in the application.	nome appliances, amusement equipment, computer equipment, personal equipment, industrial robots) and to be used in automobiles (including the case of in a vehicle) or standard applications as general electronic equipment in one as general electronic equipment in automotive applications in accordance with cification, while the said automotive or general electronic equipment including the all operation and usage methods, respectively. Other than automotive or ranted to meet the requirements of the applications listed below, whose tringent level of safety or reliability, or whose failure, malfunction or defect could roperty. for any damage or liability caused by use of the products in any of the applications go or conditions set forth in this specification sheet. ations listed below or if you have special requirements exceeding the range or

- (1) Aerospace/aviation equipment
- (2) Transportation equipment (electric trains, ships, etc.)
- (3) Medical equipment
- (4) Power-generation control equipment
- (5) Atomic energy-related equipment
- (6) Seabed equipment

- (7) Transportation control equipment
- (8) Public information-processing equipment
- (9) Military equipment
- (10) Electric heating apparatus, burning equipment
- (11) Disaster prevention/crime prevention equipment
- (12) Safety equipment
- (13) Other applications that are not considered general-purpose applications

When designing your equipment even for general-purpose applications, you are kindly requested to take into consideration securing protection circuit/device or providing backup circuits in your equipment.