

YETDA INDUSTRY LTD.

5mm Blue Super Bright LED Lamps S500TB1D

5 mm with InGaN dice $^{\circ}$ Encapsulated with Blue Diffused Lens package $^{\circ}$ Long Leads $^{\circ}$

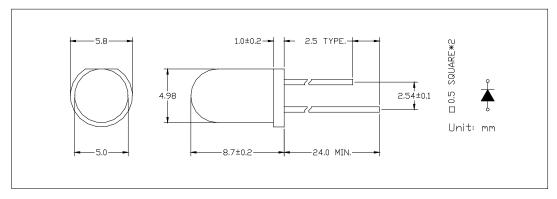
Absolute Maximum Ratings:

Parameter	Maximum Rating	Unit			
Peak Forward Current	120	mA			
Continuous Forward Current	30	mA			
Operating Temperature Range	-20° C to $+80^{\circ}$ C				
Storage Temperature Range	-40° C to $+100^{\circ}$ C				
Lead Soldering Temperature	260°C for 3 seconds				
	1.6mm(0.063 inch) from body				

Electro-Optical Characteristics ($Ta = 25^{\circ}C$)

Parameter	Test Condition	Symbol	Min.	Тур.	Max.	Unit
Forward Voltage	$I_F = 20 \text{mA}$	V_{F}		3.2	3.80	V
Reverse Current	Vr = 5V	Ir			10	uA
Luminous Intensity	$I_F = 20mA$	Iv	600	700		mcd
Spectral Bandwidth	$I_F = 20mA$	Δλ		35		nm
Wavelength	$I_F = 20mA$	λР		470		nm
	$I_F = 20mA$	λъ		465	470	nm
Viewing Angle	I _F = 20mA	2 θ 1/2		80		deg

Item: 500



YETDA INDUSTRY LTD.

Fig 1. Forward Current vs. Forward Voltage

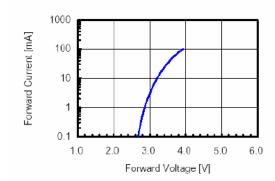


Fig 3. Forward Voltage vs. Temperature

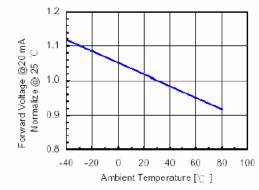


Fig 5.Relative Intensity vs. Wavelength

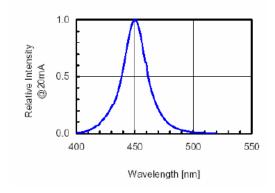


Fig 2. Relative Intensity vs. Forward Current

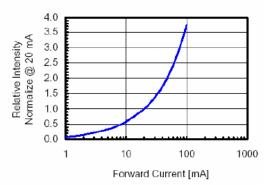
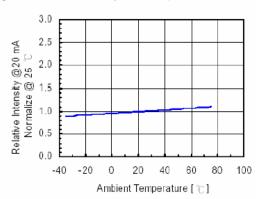


Fig 4. Relative Intensity vs. Temperature



Soldering:

1. Manual of soldering

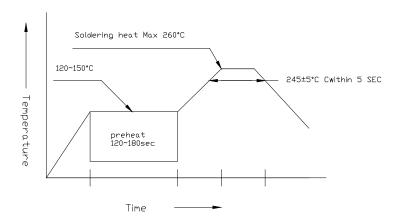
The temperature of the iron tip should not be higher than 260°C and Soldering within 3 seconds per solder-land is to be observed

2. DIP soldering (Wave Soldering):

Preheating: $120^{\circ}\text{C} \sim 150^{\circ}\text{C}$ within 5 sec. 260°C (Max)

Gradual Cooling (Avoid quenching)

YETDA INDUSTRY LTD.



•Handling:

Care must be taken not to cause to the epoxy resin portion of Yetda LEDS while it is exposed to high temperature.

Care must be taken not rub the epoxy resin portion of Yetda LEDS with hard or sharp article such as the sand blast and the metal hook